


# CUYAHOGA COUNTY COURT OF COMMON PLEAS JUVENILE DIVISION

# 2002 ANNUAL REPORT

"A CENTURY OF SERVICE" 1902-2002



# **JUDGES**

Honorable Joseph F. Russo, Administrative Judge
Honorable Peter M. Sikora
Honorable Patrick F. Corrigan
Honorable John W. Gallagher
Honorable Janet E. Burney
Honorable Alison L. Floyd



# TABLE OF CONTENTS

|                           |  | Page |
|---------------------------|--|------|
| Mission Statement         |  | 1    |
| Open Letter               |  | 2    |
| Our Juvenile Court Judges |  | 4    |
| Fiscal                    |  | 5    |
| Statisics                 |  | 6    |
| Locations                 |  | 20   |

# MISSION STATEMENT

To administer justice, rehabilitate juveniles, support and strengthen families, and promote public safety.

# OPEN LETTER

TO: The Citizens of Cuyahoga County

The Honorable Thomas Moyer Chief Justice, Supreme Court of Ohio

The Honorable Jimmy Dimora, Peter Lawson Jones, and Tim McCormack Commissioners of Cuyahoga County

The Honorable Geno Natalucci-Persichetti Director, Ohio Department of Youth Services

The Centennial Year of the Juvenile Court was a memorable one, in which the Court was confronted with extraordinary fiscal, programmatic, and administrative issues and enlivened by the challenges they posed. Our positive responses to these turbulent times gave strong evidence of our commitment to overcome all obstacles in the pursuit of our mission to administer justice, rehabilitate juveniles, support and strengthen families, and promote public safety.

Building on our initiatives of the past years, the Court made great progress in several key areas. Our Community Diversion Program expanded to serve over 2100 area youth. We are proud to report that there are now 42 Community Diversion Programs serving 46 communities throughout Cuyahoga County. Our goal is to expand the program even further, so that all 57 communities in the county develops and participates in this worthwhile endeavor.

Despite the great stress of significant budget cutbacks from virtually all revenue sources, our Court successfully met the formidable task of coming into compliance with federal and state requirements regarding the very limited timelines for confinement of unruly, or "status" offenders in secure detention. To meet these standards, the Court succeeded in obtaining a \$380,000.00 grant from the Office of Juvenile Justice and Delinquency Prevention to fund the Respite Care Program. A team of Court staff developed and instituted an innovative program of non-secure residential care with assessment and case management services. This program has not only kept the Court in compliance with all regulations, but has provided a community based treatment plan uniquely designed to meet the developmental needs of each participating youth. Clearly, this is a win-win situation for both the youth and their families and the Court and the community.

This year, the Court focused on many issues arising in the domain of caseflow manage-

ment. The goal was to increase our productivity so that every case in the pending caseload be in conformity with the high standards set by the Ohio Supreme Court Guidelines. To this end, the Court installed a computer file-tracking system so that each file can be easily located from any workstation in the Court. With the unanimous approval of the judges, the Court developed and began implementation of a Strategic Plan for case management activities. Some of the strategies within the plan included increased capacity and efficiency of service of process, centralized docketing in specific areas of Court operations, and an expansion of the early termination docket in conjunction with the Department of Children and Family Services. The docket successfully terminated temporary custody of children in over 650 cases, thereby effectively reuniting families in appropriate cases and saving untold dollars of county funds for long periods of foster care. I am proud to report that at year's end, the Cuyahoga County Juvenile Court reduced the number of cases exceeding the Ohio Supreme Court Guidelines by over 40 percent. We are centered on the goal of achieving operational excellence in all that we do.

Despite the constraint of budget cuts, the Court diligently pursued the adoption of no less than 36 recommendations of our recent Performance Audit. Thus, in less that two years, the Court has successfully instituted 50% of the audit recommendations received. Looking outward as a community partner, and in furtherance of the Comprehensive Strategy for Juvenile Justice, the Court participated with the Board of County Commissioners and the Family and Children First Council to establish the Youth Services Coordinating Council. The Council, and each of its four subcommittees, meets regularly to help coordinate prevention, intervention and treatment programming for youth throughout the county.

Finally, the success of our Juvenile and Family Drug Courts must not go unnoticed. Of all the graduates of the four-year history of the Juvenile Drug Court, only two youth have "re-offended" and appeared back in Court. The Family Drug Court also continues its vital and successful role in aiding parents to achieve sobriety and reuniting families as a result.

Anticipating the ever-changing nature of societal and economic issues facing the Court in the 21st century, the Court's obligation to provide sound direction and leadership in the use of our scarce resources has never been more acute. With the dedicated bench and professional staff that comprise our Court, I have every confidence that the Cuyahoga County Juvenile Court can meet each new challenge with courage and compassion, and thus remain true to its historic and noble mission.

Along with the report of these achievements, I hereby submit, in compliance with the Ohio Revised Code Section 2151.18, the 2002 Annual Report of the Cuyahoga County Juvenile Court concerning the number and kinds of cases before it, their dispositions, and other data pertaining to the work of the Court.

Respectfully,

Honorable Joseph F. Russo Administrative Judge, 2002

# OUR JUVENILE COURT JUDGES



Joseph F. Russo Administrative Judge, 2002



Honorable Peter M. Sikora



Honorable Patrick F. Corrigan



Honorable John W. Gallagher



Honorable Janet E. Burney



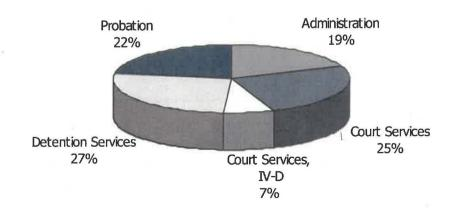
Honorable Alison L. Floyd

# FISCAL

### **2002 General Fund Expenditures**

|                     |                | Court           | Court           | Detention       |                |                 |
|---------------------|----------------|-----------------|-----------------|-----------------|----------------|-----------------|
|                     | Administration | Services        | Services - IV-D | Services        | Probation      | Total           |
| Salaries            | \$1,435,857.00 | \$4,536,811.00  | \$1,985,477.00  | \$6,034,960.00  | \$4,087,866.00 | \$18,080,971.00 |
| Fringe Benefits     | 414,383.00     | 1,258,509.00    | 602,056.00      | 1,697,936.00    | 1,157,793.00   | 5,130,677.00    |
| Comodities          | 58,985.00      | 11,286.00       | 3,910.00        | 326,569.00      | 52,041.00      | 452,791.00      |
| Contracts/Services  | 733,669.00     | 4,655,669.00    | 16,266.00       | 1,796,448.00    | 842,531.00     | 8,044,583.00    |
| Controlled Expenses | 4,686,419.00   | 0               | 250,651.00      | 1,373,895.00    | 0              | 6,310,965.00    |
| Other Expenditures  | 655,476.00     | 282,276.00      | 113,937.00      | 80,203.00       | 3,244,438.00   | 4,376,330.00    |
| Capital Outlay      | 5,022.00       | 12,460.00       | 1,189.00        | 34,434.00       | 3,973.00       | 57,078.00       |
|                     |                |                 |                 |                 |                |                 |
| Total               | \$7,989,811.00 | \$10,757,011.00 | \$2,973,486.00  | \$11,344,445.00 | \$9,388,642.00 | \$42,453,395.00 |

# Juvenile Court 2002 General Fund Expenditures



#### **TABLE I - INTAKE ACTIVITY**

### **DELINQUENCY AND UNRULY**

| Cases Filed and Associated Charges *  | <u>Male</u> | <u>Female</u> | <u>Total</u> |
|---------------------------------------|-------------|---------------|--------------|
| Official Delinquency Cases:           | 7,049       | 1,878         | 8,927        |
| Bypassed Delinquency Cases:           | 611         | 255           | 866          |
| Total Delinquency Cases:              | 7,660       | 2,133         | 9,793        |
| Charges in Delinquency Cases:         | 14,488      | 3,461         | 17,949       |
|                                       |             | *             |              |
| Official Unruly Cases:                | 445         | 423           | 868          |
| Bypassed Unruly Cases:                | 1,105       | 931           | 2,036        |
| Total Unruly Cases:                   | 1,550       | 1,354         | 2,904        |
| Charges in Unruly Cases:              | 1,900       | 1,661         | 3,561        |
|                                       |             |               |              |
| Individual Offenders:                 | 5,968       | 2,666         | 8,634        |
| Total Delinquency and Unruly Cases:   | 9,210       | 3,487         | 12,697       |
| Total Delinquency and Unruly Charges: | 16,388      | 5,122         | 21,510       |

#### **TRAFFIC**

| Cases Filed             | <u>Male</u> | <u>Female</u> | <u>Total</u> |
|-------------------------|-------------|---------------|--------------|
| Official Traffic Cases: | 6,828       | 2,819         | 9,647        |

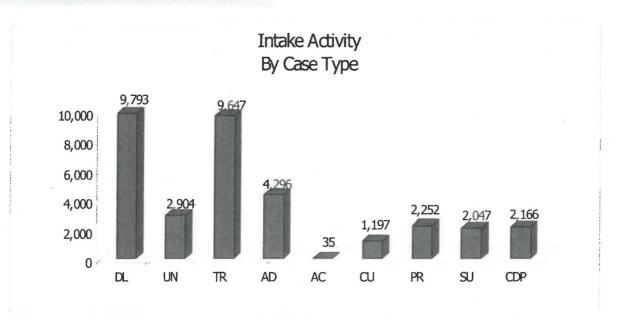
### **ABUSE, DEPENDENCY, NEGLECT**

| Cases Filed and Associated Charges * |   | <u>Total</u> |
|--------------------------------------|---|--------------|
| Officia                              | al Abuse, Dependency, Neglect Cases:      | 4,296        |
|                                      | Abuse Charges:                            | 1,576        |
|                                      | Dependency Charges:                       | 2,156        |
|                                      | Neglect Charges:                          | <u>4,885</u> |
|                                      | Total Abuse, Dependency, Neglect Charges: | 8.617        |

<sup>\*</sup> A CASE is a single unit of action identified by a file number in which a number of separate CHARGES may be alleged.

|            | AKE ACTIVITY (CONTINUED)   |                    |
|------------|--|--------------------|
| ADULT CAS  | Cases Filed  | Total              |
|            | Official Adult Cases:  | <u>Total</u><br>35 |
| CUSTODY    | Official Adult Cases.  | 33                 |
| COSTODY    |  |                    |
|            | Cases Filed  | <u>Total</u>       |
|            | Official Custody Cases:  | 1,197              |
| PARENT CH  | ILD RELATIONSHIP   |                    |
|            | Cases Filed  | <u>Total</u>       |
|            | Official Parent-Child Relationship Cases:  | 2,252              |
|            |  |                    |
| SUPPORT    |  |                    |
| ÷          |  |                    |
|            | <u>Cases Filed</u>   | <u>Total</u>       |
|            | Official Support Cases:  | 2,047              |
|            |  |                    |
| TOTAL - OF | FICIAL AND BYPASSED  |                    |
|            |  |                    |
|            | Cases Filed  | <u>Total</u>       |
|            | Total Official Cases:  | 29,269             |
|            | Total Bypassed Cases:  | 2,902              |
|            | Total Official and Bypassed Cases:   | 32,171             |
| COMMUNIT   | Y DIVERSION PROGRAM  |                    |
|            | Cases Filed  | <u>Total</u>       |
|            | Delinquency CDP Cases:   | 1,912              |
|            | Unruly CDP Cases:  | 235                |
|            | Total CDP Cases:   | 2,147              |
|            |  |                    |
| GRAND TOTA | AL - ALL CASES FILED   | 34,318             |
|            | the company of the first of the | U-1,010            |

#### **CHART I - INTAKE ACTIVITY BY CASE TYPE**



DL = Delinquency

UN =Unruly

TR = Traffic

AD = Abuse, Dependency, Neglect

AC = Adult Cases

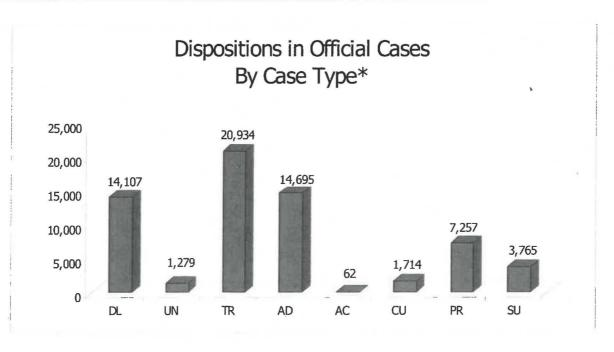
CU = Custody

PR = Parent-Child Relationship

SU = Support

CDP = Community Diversion Program

#### **CHART II- DISPOSITIONS IN OFFICIAL CASES, BY CASE TYPE**



<sup>\*</sup> Individual cases may have multiple dispositions (see pages 9-12)

### **TABLE III - DISPOSITIONS IN OFFICIAL CASES**

## **DISPOSITIONS IN DELINQUENCY AND UNRULY CASES**

|  | Delinquency |               |              | <u>Unruly</u> |               |              | <u>Total</u> |               |              |
|--|-------------|---------------|--------------|---------------|---------------|--------------|--------------|---------------|--------------|
|  | <u>Male</u> | <u>Female</u> | <u>Total</u> | <u>Male</u>   | <u>Female</u> | <u>Total</u> | <u>Male</u>  | <u>Female</u> | <u>Total</u> |
| PROBATION SUPERVISION:                 |             |               |              |               |               |              |              |               |              |
| Commitment to ODYS Suspended           | 384         | 53            | 437          | 0             | 0             | 0            | 384          | 53            | 437          |
| Commitment to YDC Suspended            | 219         | 89            | 308          | 20            | 26            | 46           | 239          | 115           | 354          |
| Probation, No Suspended Sentence       | 1,045       | 323           | 1,368        | 86            | 107           | 193          | 1131         | 430           | 1,561        |
| Continued Probation                    | <u>329</u>  | <u>108</u>    | <u>437</u>   | <u>30</u>     | <u>30</u>     | <u>60</u>    | <u>359</u>   | <u>138</u>    | 497          |
| TOTAL PROBATION SUPERVISION:           | 1,977       | 573           | 2,550        | 136           | 163           | 299          | 2,113        | 736           | 2,849        |
| COMMITMENTS TO CORRECTIONAL FACILITY   | TIES:       |               |              |               |               |              |              |               |              |
| Ohio Department of Youth Services      | 355         | 31            | 386          | 0             | 0             | 0            | 355          | 31            | 386          |
| County Youth Development Center        | 167         | 65            | 232          | 19            | 39            | 58           | 186          | 104           | 290          |
| Returned to ODYS                       | 36          | 8             | 44           | 0             | 0             | 0            | 36           | 8             | 44           |
| Returned to YDC                        | <u>3</u>    | <u>1</u>      | 4            | 2             | <u>0</u>      | <u>2</u>     | <u>5</u>     | <u>1</u>      | <u>6</u>     |
| TOTAL COMMITMENTS:                     | 561         | 105           | 666          | 21            | 39            | 60           | 582          | 144           | 726          |
| PLACEMENTS:                            |             |               |              |               |               |              |              |               |              |
| Private Placement Order                | 91          | 24            | 115          | 4             | 5             | 9            | 95           | 29            | 124          |
| Returned to Private Placement          | <u>14</u>   | <u>4</u>      | <u>18</u>    | <u>0</u>      | <u>0</u>      | <u>0</u>     | <u>14</u>    | <u>4</u>      | <u>18</u>    |
| TOTAL PRIVATE PLACEMENTS:              | 105         | 28            | 133          | 4             | 5             | 9            | 109          | 33            | 142          |
| TRANSFERRED TO ADULT DIVISION:         |             |               |              |               |               |              |              |               |              |
| Transferred to Criminal Court          | 25          | 1             | 26           | 0             | 0             | 0            | 25           | 1             | 26           |
| Mandatory Bindover                     | 27          | 1             | 28           | 0             | 0             | 0            | 27           | 1             | 28           |
| Discretionary Bindover                 | <u>19</u>   | <u>0</u>      | <u>19</u>    | 0             | <u>0</u>      | <u>0</u>     | 19           | <u>0</u>      | <u>19</u>    |
| TOTAL TRANSFERS TO ADULT DIVISION:     | 71          | 2             | 73           | 0             | 0             | 0            | 71           | 2             | 73           |
|  |             |               |              |               |               |              |              |               |              |
| Cont. Supervision of Parole Authority: | 72          | 26            | 98           | 2             | 10            | 12           | 74           | 36            | 110          |
| Released to Parental Supervision:      | 675         | 238           | 913          | 35            | 45            | 80           | 710          | 283           | 993          |
| Order Made in Other Pending Case:      | 1,745       | 303           | 2,048        | 145           | 64            | 209          | 1,890        | 367           | 2,257        |
| Transferred to Other Juvenile Court:   | 105         | 40            | 145          | 2             | 0             | 2            | 107          | 40            | 147          |
| Dismissed:                             | 2,813       | 876           | 3,689        | 137           | 160           | 297          | 2,950        | 1,036         | 3,986        |
| Cont., Pending Further Court Hearing:  | 2,370       | 593           | 2,963        | 119           | 131           | 250          | 2,489        | 724           | 3,213        |
| Other Dispostion:                      | 654         | 175           | 829          | 35            | 26            | 61           | 689          | 201           | 890          |
| TOTAL DISPOSITIONS:                    | 11,148      | 2,959         | 14,107       | 636           | 643           | 1,279        | 11,784       | 3,602         | 15,386       |
|  |             |               |              |               |               |              |              |               |              |

## TABLE III - DISPOSITIONS IN OFFICIAL CASES (CONTINUED)

### **DISPOSITIONS IN ABUSE, DEPENDENCY, NEGLECT CASES**

|  | <u>Total</u> |
|--|--------------|
| Referred to Children and Family Services:      |              |
| Permanent Care and Custody Granted:            | 833          |
| Temporary Care and Custody Granted:            | 1,830        |
| Protective Supervision Ordered:                | 1,014        |
| Protective Supervision Terminated:             | 1,470        |
| Refer to Custody Review Board:                 | 129          |
| Custody to Parents:                            | 2,012        |
| Continued for Custody Review:                  | 3,542        |
| Permanent Plan Living Arrangement Review:      | 292          |
| Child Adopted:                                 | 728          |
| Applications and Motions Granted:              | 122          |
| Applications and Motions Denied:               | 199          |
| Transferred to Other Court:                    | 16           |
| Complaint Dismissed, Withdrawn:                | 1,063        |
| Complaint Dismissed, Non-expeditious Hearing:  | 660          |
| Order Made in Other Case:                      | 20           |
| Continued for Further Hearing:                 | 63           |
| Other Disposition:                             | 702          |
| TOTAL ABUSE, DEPENDENCY, NEGLECT DISPOSITIONS: | 14,695       |
|  |              |

#### **DISPOSTIONS IN ADULT CASES**

|                                   | <u>Total</u> |
|-----------------------------------|--------------|
| Placed on Probation Supervision:  | 2            |
| Pay Costs:                        | 2            |
| Pay Fine                          | 1            |
| Complaint Dismissed or Withdrawn: | 32           |
| Continued for Further Hearing:    | 17           |
| Other                             | 8            |
| TOTAL ADULT CASE DISPOSITIONS:    | 62           |

### TABLE III - DISPOSITIONS IN OFFICIAL CASES (CONTINUED)

#### **DISPOSITIONS IN PARENT CHILD RELATIONSHIP CASES**

**TOTAL TRAFFIC DISPOSITIONS:** 

|   | <u>Total</u> |
|---|--------------|
| Parent-Child Relationship Established:              | 1,364        |
| Support Payments Ordered:                           | 1,007        |
| Support Order Modified or Terminated:               | 403          |
| Mediation, Shared Parenting, Compromise Agreements: | 55           |
| Applications Granted:                               | 59           |
| Applications Denied or Withdrawn:                   | 189          |
| Custody to Parent, Relative, Other:                 | 12           |
| Child Adopted:                                      | 0            |
| Sentence to County Jail:                            | 55           |
| Sentence Suspended:                                 | 222          |
| Complaint Dismissed or Withdrawn:                   | 3,269        |
| Dismissed, Non-expeditious Hearing:                 | 1            |
| Continued for Further Hearing:                      | 60           |
| Other Dispositions:                                 | 561          |
| TOTAL PARENT CHILD RELATIONSHIP DISPOSITIONS:       | 7,257        |
| DISPOSITIONS IN TRAFFIC CASES                       |              |
|   | Total        |
| Driver's License Suspended:                         | 197          |
| Driver's License Restricted:                        | 58           |
| Not to Operate Motor Vehicle or Apply for License:  | 780          |
| Driving Privileges Restored:                        | 616          |
| Fine Ordered:                                       | 5,901        |
| Fine Imposed and Waived:                            | 813          |
| Costs Ordered:                                      | 5,473        |
| Costs Waived:                                       | 2,655        |
| Transferred to Other Court:                         | 128          |
| Referred to Driver's Ed Programs:                   | 508          |
| Complaint Dismissed or Withdrawn:                   | 2,764        |
| Continued for Further Hearing:                      | 680          |
| Tobacco Fine:                                       | 350          |
| Probation Supervision:                              | 2            |
| Other:  | 9            |
| Outer.  |              |

20,934

### TABLE III - DISPOSITIONS IN OFFICIAL CASES (CONTINUED)

### **DISPOSITIONS IN CUSTODY CASES**

**GRAND TOTAL - ALL DISPOSITIONS:** 

|   |  | <u>Total</u> |
|---|--|--------------|
| Mediation Agreement:                    |  | 227          |
| Shared Parenting Agreement:             |  | 285          |
| Compromise Agreement:                   |  | 79           |
| Protective Services Terminated:         |  | 7            |
| Visitation Ordered:                     |  | 97           |
| Custody to Parents, Custodian:          |  | 146          |
| Continued for Custody Review:           |  | 7            |
| Transferred to Other Court:             |  | 10           |
| Order Made in Other Case:               |  | 4            |
| Applications Granted:                   |  | 147          |
| Applications Denied or Withdrawn:       |  | 368          |
| Complaint Dismissed or Withdrawn:       |  | 201          |
| Continued for Further Hearing:          |  | 21           |
| Other Dispostions:                      |  | 115          |
|   |  | •            |
| TOTAL CUSTODY DISPOSITIONS:             |  | 1,714        |
| DISPOSITIONS IN SUPPORT CASES           |  |              |
|   |  | <u>Total</u> |
| Support Payments Ordered:               |  | 913          |
| Support Order Modified, Terminated:     |  | 156          |
| Shared Parenting, Compromise Agreement: |  | 29           |
| Custody to Parents, Relatives, Other:   |  | 7            |
| Sentenced to County Jail:               |  | 60           |
| Sentence Suspended:                     |  | 554          |
| Applications Granted:                   |  | 121          |
| Applications Denied or Withdrawn:       |  | 266          |
| Complaint Dismissed or Withdrawn:       |  | 456          |
| Continued for Further Hearing:          |  | 1,015        |
| Other Dispostions:                      |  | 188          |
| TOTAL SUPPORT DISPOSITIONS:             |  | 3,765        |
|   |  |              |

12.

63,813

# TABLE IV - DELINQUENCY AND UNRULY JUVENILES, CASES, AND CHARGES BY AREA OF RESIDENCE

#### **CITY OF CLEVELAND**

|                              | Total     | Total | Total   |        |          |      | Public |        |       |
|------------------------------|-----------|-------|---------|--------|----------|------|--------|--------|-------|
| STATISTICAL PLANNING<br>AREA | Juveniles | Cases | Charges | Person | Property | Drug | Order  | Unruly | Other |
| Archwood-Denison             | 85        | 135   | 232     | 86     | 73       | 11   | 25     | 34     | 3     |
| Buckeye-Shaker               | 109       | 158   | 291     | 60     | 72       | 49   | 52     | 50     | 8     |
| Central                      | 202       | 315   | 555     | 154    | 121      | 89   | 89     | 95     | 7     |
| Clark-Fulton                 | 282       | 404   | 647     | 191    | 200      | 68   | 72     | 104    | 12    |
| Corlett                      | 133       | 191   | 308     | 142    | 66       | 16   | 31     | 50     | 3     |
| Cudell                       | 113       | 163   | 284     | 96     | 89       | 25   | 33     | 38     | 3     |
| Detroit-Shoreway             | 193       | 259   | 431     | 104    | 114      | 44   | 67     | 92     | 10    |
| Downtown                     | 13        | 19    | 30      | 5      | 8        | 6    | 9      | 2      | 0     |
| Edgewater                    | 38        | 48    | 72      | 23     | 16       | 13   | 9      | 10     | 1     |
| Euclid-Green                 | 48        | 64    | 94      | 20     | 27       | 7    | 16     | 21     | 3     |
| Fairfax                      | 111       | 164   | 245     | 47     | 83       | 15   | 27     | 68     | 5     |
| Forest Hills                 | 200       | 279   | 474     | 133    | 122      | 37   | 57     | 120    | 5     |
| Glenville                    | 348       | 520   | 874     | 212    | 247      | 87   | 126    | 189    | 13    |
| Hough                        | 199       | 271   | 465     | 152    | 110      | 43   | 47     | 110    | 3     |
| Industrial Valley            | 52        | 71    | 119     | 14     | 41       | 5    | 15     | 40     | 4     |
| Jefferson                    | 104       | 155   | 279     | 61     | 107      | 22   | 35     | 51     | 3     |
| Kamms Corner                 | 41        | 63    | 104     | 19     | 37       | 13   | 18     | 16     | 1     |
| Kinsman                      | 87        | 123   | 210     | 59     | 58       | 21   | 27     | 44     | 1     |
| Lee-Miles                    | 132       | 184   | 332     | 99     | 116      | 14   | 31     | 71     | 1     |
| Mt. Pleasant                 | 264       | 394   | 747     | 273    | 170      | 81   | 93     | 117    | 13    |
| North Broadway               | 141       | 219   | 421     | 99     | 151      | 30   | 68     | 67     | 6     |
| North Collinwood             | 151       | 228   | 381     | 91     | 99       | 71   | 49     | 69     | 2     |
| Ohio City                    | 76        | 121   | 211     | 54     | 62       | 34   | 31     | 30     | 0     |
| Old Brooklyn                 | 142       | 210   | 324     | 104    | 97       | 23   | 46     | 49     | 5     |
| Payne-Kirtland Park          | 215       | 275   | 494     | 221    | 101      | 9    | 35     | 126    | 2     |
| Puritas-Longmead             | 96        | 139   | 243     | 94     | 46       | 43   | 19     | 39     | 2     |
| Riverside                    | 22        | 29    | 46      | 14     | 11       | 4    | 6      | 11     | 0     |
| South Broadway               | 255       | 349   | 646     | 208    | .174     | 42   | 102    | 110    | 10    |
| South Collinwood             | 157       | 238   | 429     | 105    | 157      | 46   | 53     | 66     | 2     |
| St. Clair-Superior           | 185       | 254   | 419     | 123    | 98       | 53   | 66     | 76     | 3     |
| Tremont                      | 65        | 99    | 147     | 37     | 41       | 20   | 17     | 30     | 2     |

# TABLE IV - DELINQUENCY AND UNRULY JUVENILES, CASES, AND CHARGES BY AREA OF RESIDENCE

### **CITY OF CLEVELAND (CONTINUED)**

| CITY OF CLEVELAND (CONTI  | NUED)     |       |         |        |          |       |        |        |       |
|---------------------------|-----------|-------|---------|--------|----------|-------|--------|--------|-------|
|                           | Total     | Total | Total   |        |          |       | Public |        |       |
| STATISTICAL PLANNING AREA | Juveniles | Cases | Charges | Person | Property | Drug  | Order  | Unruly | Other |
| Union-Miles               | 216       | 313   | 571     | 175    | 168      | 63    | 55     | 105    | 5     |
| University                | 18        | 28    | 46      | 12     | 19       | 2     | 3      | 10     | 0     |
| West Boulevard            | 129       | 178   | 302     | 83     | 78       | 44    | 32     | 58     | 7     |
| Woodland Hills            | 157       | 2,28  | 384     | 91     | 112      | 47    | 39     | 88     | 7     |
| CITY OF CLEVELAND TOTAL:  | 4,779     | 6,888 | 11,857  | 3,461  | 3,291    | 1,197 | 1,500  | 2,256  | 152   |
| SUBURBS                   |           |       |         |        |          |       |        |        |       |
| Bay Village               | 27        | 38    | 68      | 7      | 21       | 9     | 22     | 8      | 1     |
| Beachwood                 | 19        | 25    | 70      | 12     | 27       | 3     | 16     | 11     | 1     |
| Bedford                   | 87        | 160   | 272     | 62     | 62       | 16    | 60     | 66     | 6     |
| Bedford Heights           | 69        | 119   | 202     | 38     | 72       | 15    | 37     | 37     | 3     |
| Bentleyville              | 1         | 1     | 2       | 0      | 1        | 0     | 0      | 1      | 0     |
| Berea                     | 71        | 123   | 187     | 56     | 59       | 15    | 30     | 22     | 5     |
| Bratenahl                 | 3         | 3     | 4       | 2      | 1        | 0     | 0      | 0      | 1     |
| Brecksville               | 30        | 39    | 75      | 9      | 18       | 4     | 32     | 10     | 2     |
| Broadview Heights         | 50        | 81    | 150     | 27     | 72       | 10    | 26     | 13     | 2     |
| Brooklyn                  | 28        | 39    | 55      | 18     | 15       | 5     | 7      | 9      | 1     |
| Brooklyn Heights          | 2         | 2     | 4       | e 0    | 4        | 0     | 0      | 0      | 0     |
| Brookpark                 | 131       | 198   | 296     | 77     | 95       | 17    | 44     | 59     | 4     |
| Chagrin Falls             | 20        | 29    | 67      | 6      | 35       | 1     | 19     | 5      | 1     |
| Chagrin Falls Township    | 3         | 4     | 7       | 0      | 1        | 2     | 2      | 1      | .1    |
| Cleveland Heights         | 363       | 556   | 916     | 228    | 286      | 45    | 164    | 183    | 10    |
| Cuyahoga Heights          | 2         | 3     | 5       | 1      | 4        | 0     | 0      | 0      | 0     |
| East Cleveland            | 235       | 331   | 578     | 128    | 194      | 48    | 100    | 104    | 4     |
| Euclid                    | 232       | 387   | 593     | 128    | 202      | 50    | 97     | 104    | 12    |
| Fairview Park             | 63        | 90    | 152     | 27     | 34       | 34    | 29     | 24     | 4     |
| Garfield Heights          | 137       | 180   | 286     | 109    | 61       | 18    | 43     | 53     | 2     |
| Gates Mills               | 3         | 4     | 5       | 0      | 2        | 2     | 1      | 0      | 0     |
| Glenwillow                | 3         | 5     | 9       | 1      | 2        | 0     | 1      | 5      | 0     |
| Highland Hills            | 5         | 9     | 23      | 5      | 8        | 5     | 4      | 0      | 1     |

# TABLE IV - DELINQUENCY AND UNRULY JUVENILES, CASES, AND CHARGES BY AREA OF RESIDENCE

## SUBURBS (CONTINUED)

|                           | Total     | Total | Total   |        |          |      | Public |        |       |
|---------------------------|-----------|-------|---------|--------|----------|------|--------|--------|-------|
| STATISTICAL PLANNING AREA | Juveniles | Cases | Charges | Person | Property | Drug | Order  | Unruly | Other |
| Highland Heights          | 10        | 15    | 34      | 10     | 11       | 4    | 4      | 4      | 1     |
| Hunting Valley            | 1         | 1     | 3       | 0      | 0        | 2    | 1      | 0      | 0     |
| Independence              | 12        | 20    | 31      | 5      | 6        | 7    | 5      | 8      | 0     |
| Lakewood                  | 389       | 556   | 884     | 167    | 287      | 87   | 169    | 161    | 13    |
| Linndale                  | 0         | 0     | .0      | 0      | 0        | 0    | 0      | 0      | 0     |
| Lyndhurst                 | 19        | 25    | 43      | 9      | 17       | 2    | 3      | 10     | 2     |
| Maple Heights             | 137       | 206   | 298     | 70     | 69       | 14   | 91     | 50     | 4     |
| Mayfield                  | 12        | 17    | 26      | 8      | 6        | 1    | 3      | 8      | 0     |
| Mayfield Heights          | 30        | 55    | 87      | 17     | 40       | 2    | 14     | 14     | 0     |
| Middleburg Heights        | 42        | 70    | 136     | 23     | 56       | 6    | 36     | 14     | 1     |
| Moreland Hills            | 3         | 5     | 9       | 0      | 0        | 4    | 5      | 0      | 0     |
| Newburgh Heights          | 11        | 17    | 31      | 2      | 5        | 5    | 10     | 8      | 1     |
| North Olmsted             | 86        | 123   | 217     | 46     | 76       | 20   | 38     | 35     | 2     |
| North Randall             | 1         | 1     | 2       | 0      | 1        | 0    | 1      | 0      | 0     |
| North Royalton            | 51        | 70    | 100     | 8      | 19       | 22   | 39     | 11     | 1     |
| Oakwood                   | 26        | 37    | 70      | 17     | 27       | 1    | 18     | 7      | 0     |
| Olmsted Falls             | 23        | 38    | 54      | 8      | 17       | 6    | 16     | 6      | 1     |
| Olmsted Township          | 28        | 30    | 51      | 14     | 16       | 5    | 9      | 5      | 2     |
| Orange                    | 5         | 5     | 7       | 1      | 2        | 2    | 2      | 0      | 0     |
| Parma                     | 248       | 374   | 619     | 217    | 147      | 42   | 94     | 109    | 10    |
| Parma Heights             | 55        | 82    | 117     | 35     | 31       | 7    | 15     | 25     | 4     |
| Pepper Pike               | 4         | 7     | 12      | 9      | 0        | .0   | 3      | 0      | 0     |
| Richmond Heights          | 27        | 36    | 59      | 12     | 23       | 6    | 7      | 11     | 0     |
| Riveredge                 | 0         | 0     | 0       | 0      | 0        | 0    | 0      | 0      | 0     |
| Rocky River               | 38        | 58    | 107     | 5      | 35       | 15   | 38     | 12     | 2     |
| Seven Hills               | 18        | 27    | 41      | 12     | 6        | 3    | 7      | 11     | 2     |
| Shaker Heights            | 123       | 214   | 386     | 88     | 129      | 38   | 64     | 60     | 7     |
| Solon                     | 72        | 106   | 168     | 25     | 33       | 28   | 49     | 29     | 4     |
| South Euclid              | 82        | 108   | 160     | 31     | 45       | 13   | 24     | 46     | 1     |
| Strongsville              | 92        | 133   | 205     | 26     | 72       | 23   | 53     | 24     | 7     |
| University Heights        | 43        | 63    | 95      | 25     | 19       | 2    | 33     | 16     | 0     |

# TABLE IV - DELINQUENCY AND UNRULY JUVENILES, CASES, AND CHARGES BY AREA OF RESIDENCE

### SUBURBS (CONTINUED)

|                                   | Total     | Total  | Total   |        |          |       | Public |        |       |
|-----------------------------------|-----------|--------|---------|--------|----------|-------|--------|--------|-------|
| STATISTICAL PLANNING AREA         | Juveniles | Cases  | Charges | Person | Property | Drug  | Order  | Unruly | Other |
| Valley View                       | 1         | 1      | 1       | 0      | 0        | 0     | 1      | 0      | 0     |
| Walton Hills                      | 4         | 6      | 9       | 0      | 2        | 2     | 3      | 1      | 1     |
| Warrensville Heights              | 103       | 168    | 262     | 51     | 79       | 25    | 59     | 44     | 4     |
| Westlake                          | 80        | 140    | 248     | 23     | 93       | 47    | 56     | 22     | 7     |
| Woodmere                          | 5         | 5      | 6       | 1      | 2        | 1     | 0      | 2      | 0     |
| SUBURB TOTAL                      | 3,465     | 5,245  | 8,604   | 1,906  | 2,647    | 741   | 1,704  | 1,468  | 138   |
| OUT OF COUNTY                     | 329       | 461    | 859     | 187    | 315      | 99    | 180    | 63     | 15    |
| UNKNOWN STATISTICAL PLANNING AREA | 61        | 103    | 190     | 56     | 60       | 27    | 27     | 16     | 4     |
| CLEVELAND TOTAL                   | 4,779     | 6,888  | 11,857  | 3,461  | 3,291    | 1,197 | 1,500  | 2,256  | 152   |
| GRAND TOTAL                       | 8,634     | 12,697 | 21,510  | 5,610  | 6,313    | 2,064 | 3,411  | 3,803  | 309   |

## TABLE V - OFFICIAL AND BYPASSED CHARGES IN DELINQUENCY AND UNRULY CASES

| PERSON OFFENSES       |                          |    | Number of Charges |
|-----------------------|--------------------------|----|-------------------|
| Assault:              | Felony Assault           |    | . 916             |
|                       | Misdemeanor Assault      |    | 1,393             |
|                       | Total Assaults:          |    | 2,309             |
| Homicide:             | Murder                   |    | 29                |
|                       | Voluntary Manslaughter   |    | 1                 |
|                       | Involuntary Manslaughter |    | 1                 |
|                       | Vehicular Homicide       |    | 3                 |
|                       | Total Homicides:         |    | 34                |
| Sex Offenses:         | Gross Sexual Imposition  |    | 290               |
|                       | Rape                     |    | 344               |
|                       | Other Sex Offenses       |    | 117               |
|                       | Total Sex Offenses:      |    | 751               |
| Domestic Violence:    |                          | à. | 1,013             |
| Harassment:           |                          |    | 176               |
| Kidnapping:           |                          |    | 122               |
| Menacing:             |                          |    | 711               |
| Robbery:              |                          |    | 478               |
| Other:                |                          |    | 16                |
| <b>TOTAL CHARGES:</b> |                          |    | 5,610             |
|                       |                          |    |                   |
| PROPERTY OFFENSES     |                          |    |                   |
| Arson:                |                          |    | 139               |
| Burglary:             |                          |    | 818               |
| Fraud/Forgery/Misus   | se of Credit Cards:      |    | 148               |
| Receiving Stolen Pro  | perty:                   |    | 911               |
| Theft:                |                          |    | 2,189             |
| Trespassing:          |                          |    | 622               |
| Vandalism:            |                          |    | 1,301             |
| Falsification:        |                          |    | 185               |
| TOTAL CHARGES:        |                          |    | 6,313             |
|                       |                          |    |                   |
| DRUG OFFENSES         |                          |    |                   |
| Drug Possession:      |                          |    | 1,279             |
| Drug Trafficking:     |                          |    | 517               |
| Drug Paraphenalia:    |                          |    | 236               |
| Other Drug:           |                          |    | 32                |
| TOTAL CHARGES:        |                          |    | 2,064             |

#### TABLE V - OFFICIAL AND BYPASSED CHARGES IN DELINQUENCY AND UNRULY CASES

| PUBLIC ORDER OFFENSES           |                    |  | Number of Cha | arges |
|---------------------------------|--------------------|--|---------------|-------|
| Disorderly Conduct:             |                    |  |               | 790   |
| False Alarms:                   |                    |  |               | 35    |
| Liquor Violation:               |                    |  |               | 591   |
| Obstruction of Justice:         |                    |  |               | 279   |
| Possession of Criminal Tools:   |                    |  |               | 660   |
| Resisting Arrest:               |                    |  |               | 256   |
| Riot/Inducing Panic:            |                    |  |               | 163   |
| Weapon Possession:              | Felony Weapon      |  |               | 242   |
|                                 | Misdemeanor Weapon |  |               | 199   |
|                                 | Total Weapon:      |  |               | 441   |
| Other Public Order:             |                    |  |               | 196   |
| TOTAL CHARGES:                  |                    |  | 3             | 3,411 |
| UNRULY OFFENSES                 |                    |  |               |       |
| Truncy:                         |                    |  |               | 596   |
| Curfew:                         |                    |  |               | 395   |
| Incorrigibility:                |                    |  |               | 2,812 |
| TOTAL CHARGES:                  |                    |  | 3             | 3,803 |
|                                 |                    |  |               |       |
| OTHER OFFENSES                  |                    |  |               |       |
| Interstate Compact/Supervision: |                    |  |               | 22    |
| Other Delinquency:              |                    |  |               | 287   |
| TOTAL CHARGES:                  |                    |  |               | 309   |
| GRAND TOTAL                     |                    |  | 21            | ,510  |

#### **TABLE VI - DETENTION SERVICES POPULATIONS**

|                | Deter | ition C | enter | Home  | ome Detention Shelter Care |              | Evening Reporting |               |       | Total Detention<br>Services |               |       |             |               |       |
|----------------|-------|---------|-------|-------|----------------------------|--------------|-------------------|---------------|-------|-----------------------------|---------------|-------|-------------|---------------|-------|
|                | Male  | Female  | Total | Male  | Female                     | <u>Total</u> | Male              | <u>Female</u> | Total | <u>Male</u>                 | <u>Female</u> | Total | <u>Male</u> | <u>Female</u> | Total |
| Admissions:    | 2,430 | 713     | 3,143 | 1,624 | 499                        | 2,123        | 551               | 288           | 839   | 123                         | 41            | 164   | 4,728       | 1,541         | 6,269 |
| Average Daily  |       |         |       |       |                            |              |                   |               |       |                             |               |       |             |               |       |
| Population:    | 121.9 | 19.9    | 141.8 | 122.7 | 36.9                       | 159.6        | 45.9              | 23.7          | 69.6  | 15.2                        | 3.8           | 19    | 305.7       | 84.3          | 390.0 |
| Average Length |       |         |       |       |                            |              |                   |               |       |                             |               |       |             |               |       |
| of Stay:       | 17.5  | 9.7     | 15.7  | 13.6  | 13.1                       | 13.4         | 30.1              | 28.7          | 29.8  | 42.2                        | 31.8          | 40.0  | 18.4        | 14.9          | 17.5  |

# TABLE VII - AGE AT FILING, DELINQUENCY AND UNRULY YOUTH OFFICIAL AND BYPASSED CASES

|                        | <u>Male</u> | <u>Female</u> | <u>Total</u> |
|------------------------|-------------|---------------|--------------|
|                        |             |               | *            |
| Eight and Under        | 39          | 5             | 44           |
| Nine                   | 64          | 11            | 75           |
| Ten                    | 95          | 26            | 121          |
| Eleven                 | 147         | 54            | 201          |
| Twelve                 | 317         | 147           | 464          |
| Thirteen               | 544         | 302           | 846          |
| Fourteen               | 792         | 402           | 1,194        |
| Fifteen                | 1,039       | 553           | 1,592        |
| Sixteen                | 1,237       | 600           | 1,837        |
| Seventeen              | 1,425       | 479           | 1,904        |
| Eighteen               | 269         | 87            | 356          |
| Total                  | 5,968       | 2,666         | 8,634        |
| Average Age at Filing: | 15.1        | 15.0          | 15.0         |

# LOCATIONS

#### MAIN COURT

2163 East 22nd Street Cleveland, OH 44115 (216)443-8400

#### **DETENTION CENTER**

2209 Central Avenue Cleveland, OH 44115 (216)443-3300

# WALTER G. WHITLATCH BUILDING

1910 Carnegie Avenue Cleveland, OH 44115 (216)443-5005

#### METZENBAUM CENTER

3343 Community College Avenue Cleveland, OH 44115 (216) 698-2690 \* (216)698-2694) \* (216)698-2701

# **INTAKE AND PROBATION OFFICES**

### **NEAR WEST OFFICE**

4115 Bridge Avenue Cleveland, OH 44113 (216)281-1630

### **EAST CLEVELAND OFFICE**

15815 Euclid Avenue Cleveland, OH 44112 (216)851-3019

# SOUTHWEST AND FAR WEST OFFICE

5631 Pearl Road Parma, OH 44129 (216)749-1200

## LAKEWOOD OFFICE

12650 Detroit Avenue Lakewood, OH 44107 (216)521-0334

# UNIVERSITY CIRCLE OFFICE

10605 Chester Avenue Cleveland, OH 44106 (216) 795-3497

# SOUTHEAST AND MILES-BROADWAY OFFICE

5311 Northfield Road Bedford, OH 44136 (216) 663-6583

# BEREA MUNICIPAL COURT OFFICE

11 Berea Commons Berea, OH 44017 (440) 891-5965

#### ST. CLAIR OFFICE

1801 St. Clair Avenue Cleveland, OH 44114 (216) 443-8446

#### **BELLEFAIRE OFFICE**

22001 Fairmount Boulevard Shaker Heights, OH 44118 (216)932-3682

# GARFIELD HEIGHTS MUNICIPAL COURT OFFICE

5555 Turney Road GArfield Heights, OH 44125 (216)518-3332